

SEaTSS has a dedicated website page full of helpful videos, tips and tricks to provide you will ideas to develop students pencil grip/pincer grip.

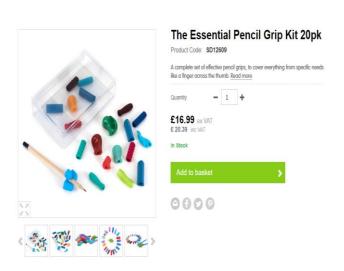
You can find the page here;

http://redbridgeserc.org/resources/category/finger-manipulation-pincer-grip-development

Pencil grips

Generally, we recommend that students explore a range to see which ones help.

I would recommend SENCO's having a small kit in their SEND toolkit to enable Students to trial a range.










There are a range of tips to help develop and maintain a correct grip (see website page).



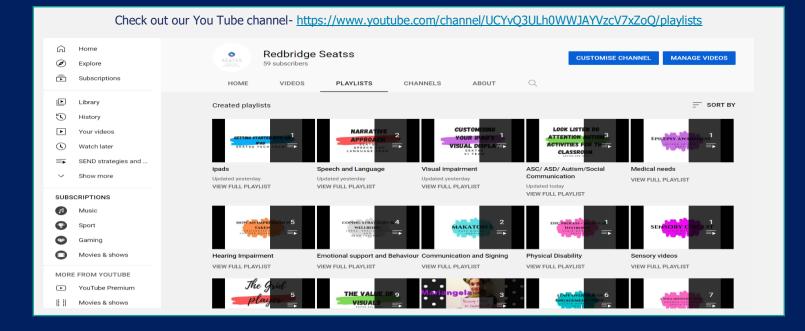
For older Students you can replace a pom pom with a coin or scrunched up piece of paper.





To work specifically on pincer grip, we have three packs you can download from here;

http://redbridgeserc.org/resources/entry/pincer-grip-development-packs



Website: www.redbridgeserc.org



You will find a variety of Fine and Gross Motor videos here.

https://www.youtube.com/c/RedbridgeSEATSS/playlists

We have a wide range of handwriting and motor skill advice videos on our website www.redbridgeserc.org